





# Reporting & Visualisation: D'un standard maison au format CDISC

CDISC

Jérémy MAMBRINI

Florence WAGER



#### Contents



# CDISC Implementation at SERVIER

Reporting & Visualisation using CDISC format

Conclusion & Recommendations





# CDISC Implementation at SERVIER



#### Why



> Regulatory point of view (Electronic Submission)







> Standardisation, Interoperability, Transparency, Efficiency, Exchange

Partners

Traceability

Cost Saving

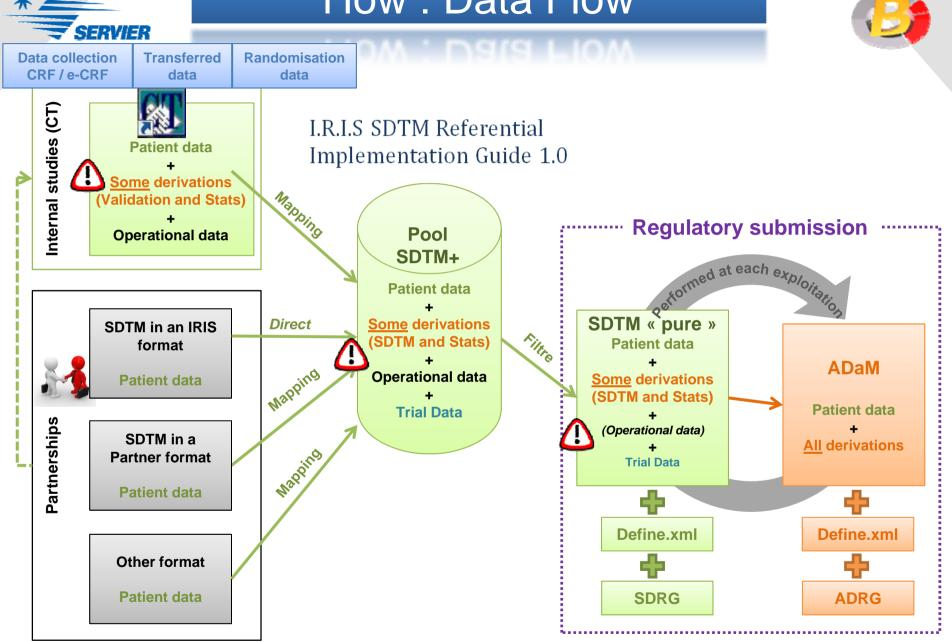


Data Pooling Guidelines

Internal Standards

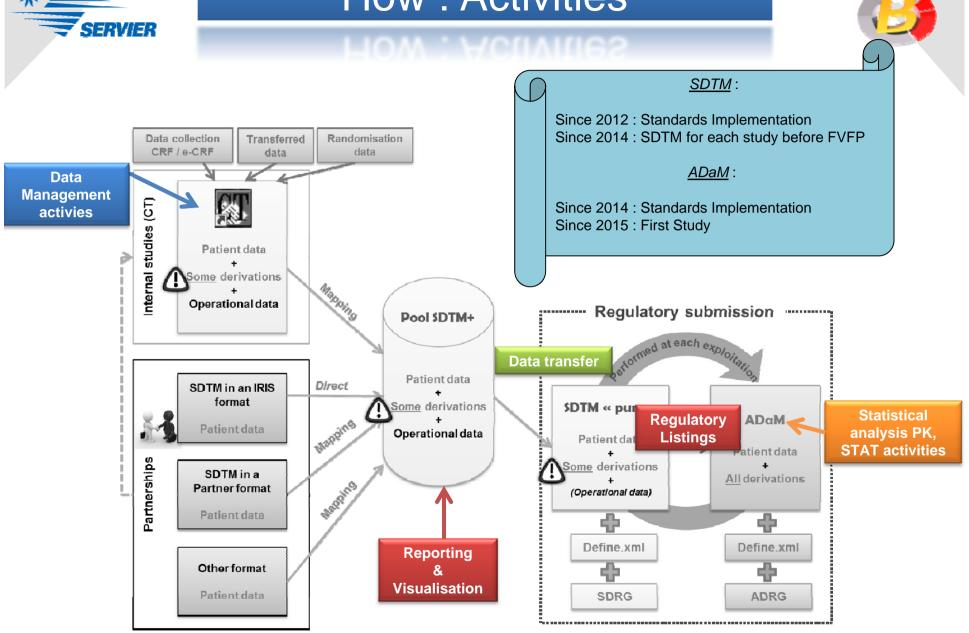
#### How: Data Flow







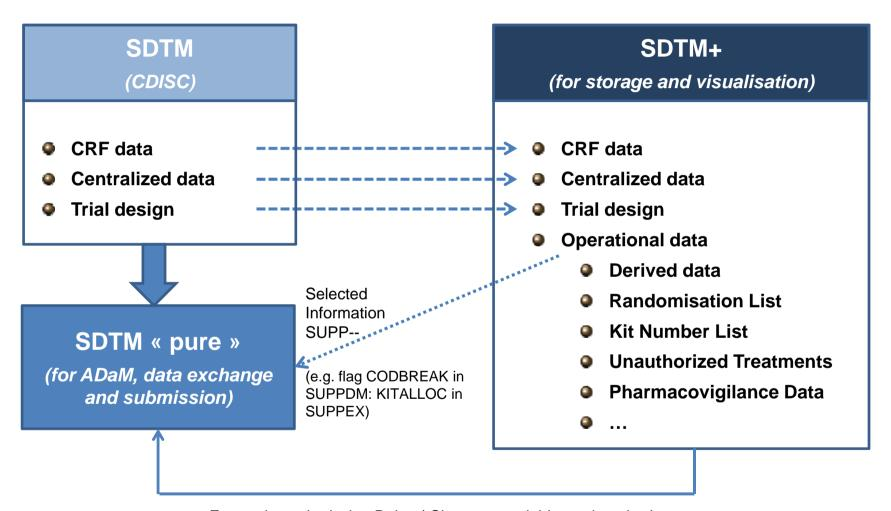
#### How: Activities





#### How: Vision





Formatting submission Rules (Character variables reduced ...)





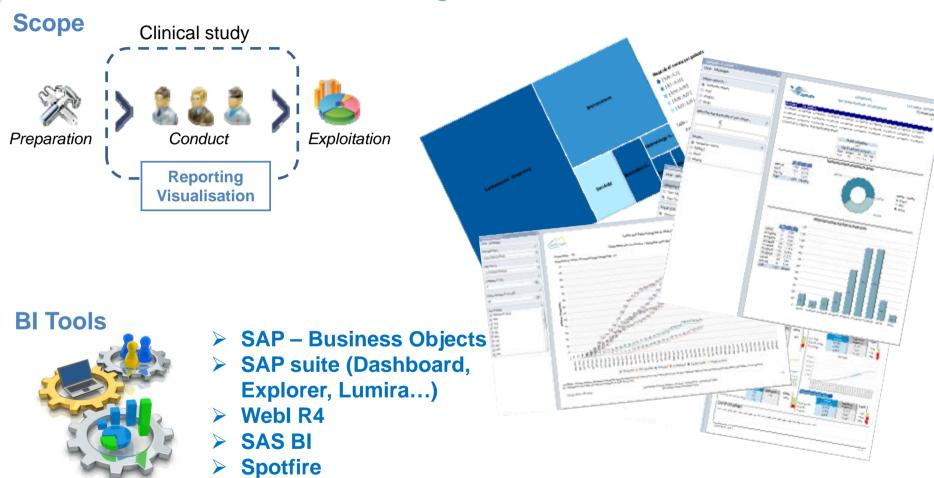
# Reporting & Visualisation using CDISC format

format



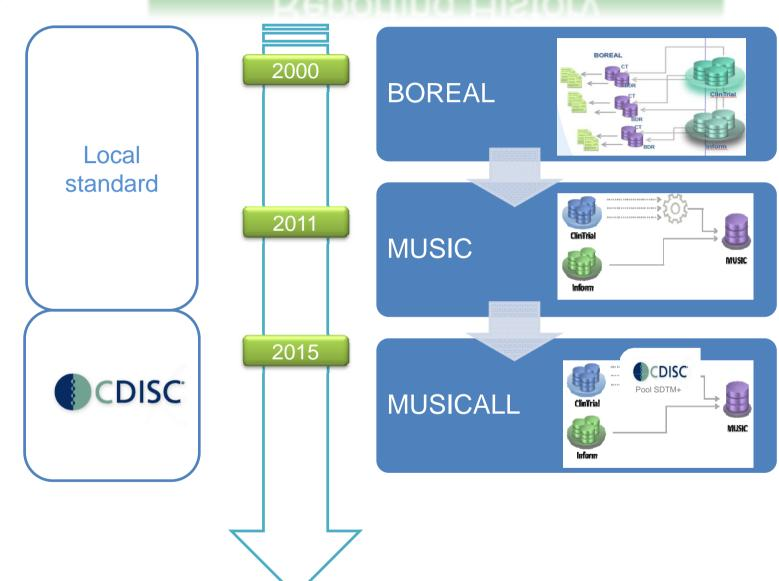


#### What are we talking about?



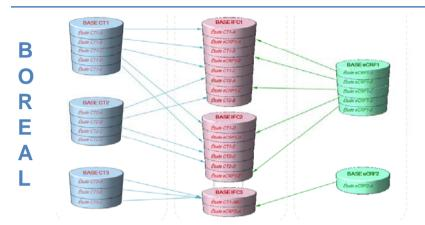






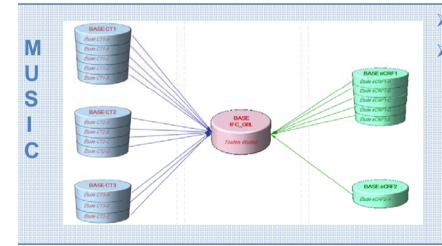






- 2 Universes/study
- **Efficient**
- Mono study

- Reporting rework
- No standardization
- No link between sources



- 1 Universe
- Manual standardisation
- Multi studies / Multi source documents
- > Standard documents
- Optimization of processes





#### **MUSIC**



- Mapping eCRF metadata / clinical data
- All Clinical data normalized in one table
- Duplication of main data for reporting in denormalized tables



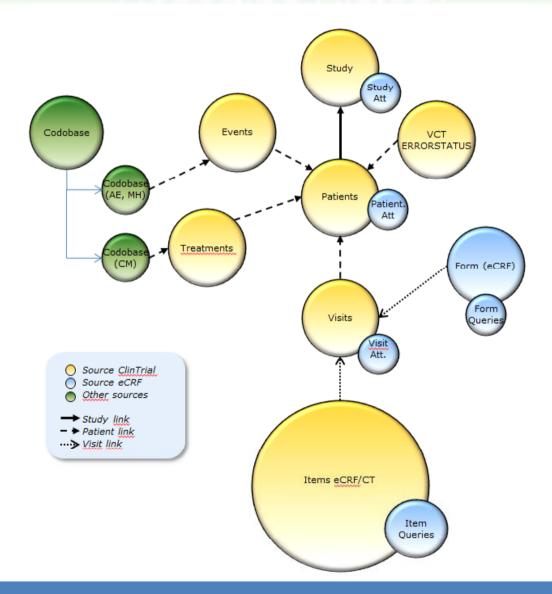
 Management of specificities when integrating studies in MUSIC – done item by item - 3 days

Clinical data	CRF specificities
Operational data and eCRF metadata	Study scheme Patches
	Design modification





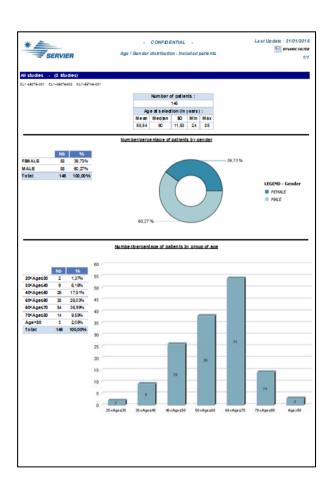
**MUSIC** 







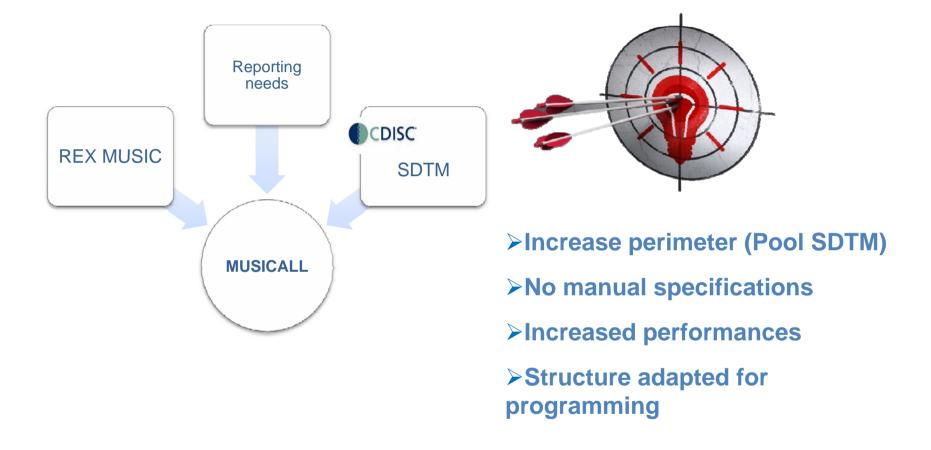
#### **MUSIC**



- Standard Reports Available10 days after FVFP
- > 100 standard reports (Webl)
- > 80 MUSICalised studies
- > 800 users

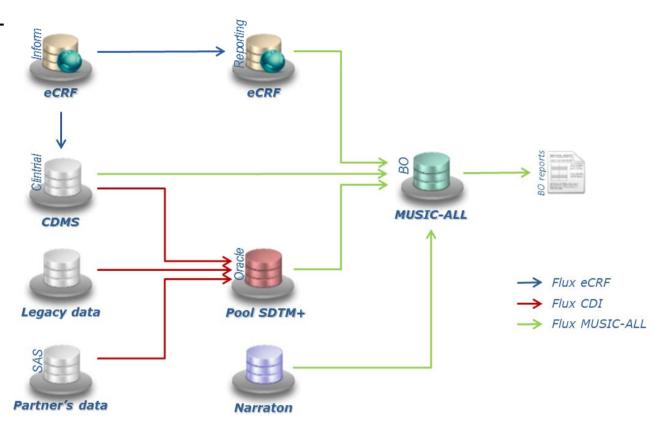














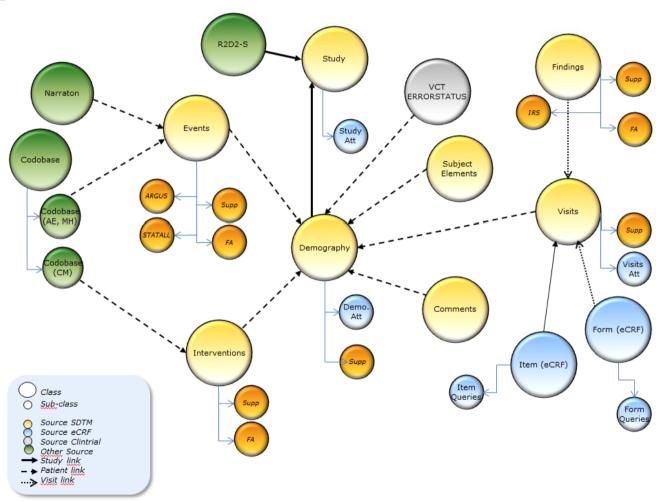




- > No duplication of Clinical data
- Domains grouped by classes
- > Supp linked to the relevant class
- Some Supp information denormalized in the linked class
- Metadata (eCRF data) linked to visits
- > No mapping between metadata and clinical data











#### Conclusion & Recommendations

COLICIDATOR OF PECOLIFICATIONS



## Feedback



- > Prod: dec 2015 V1
- > First study february 2016
- > All standard reports Q2 2016
- > V2 (april 2016) : std axes and evolutions

3 days of manual specificities management	Several clinical data sources (ClinTrial)
Sharing same langage	Rationalisation of mapping to be done
No delay	
Integration of partners data	
Almost centralized calculations	



#### Today



> We use SDTM model to store operational data

#### **Benefits**

Only one model in POOL SDTM + : SDTM

**Easier to maintain** rather than having different models in the same database

#### **Disavantages**

Only one model in POOL SDTM + : SDTM

The SDTM Model was not designed to store this kind of data and it is less far comprehensible than in our source model

>We still have some derivations in our SDTM Model

Issues with traceability

Issues with partnership management and regulatory submission

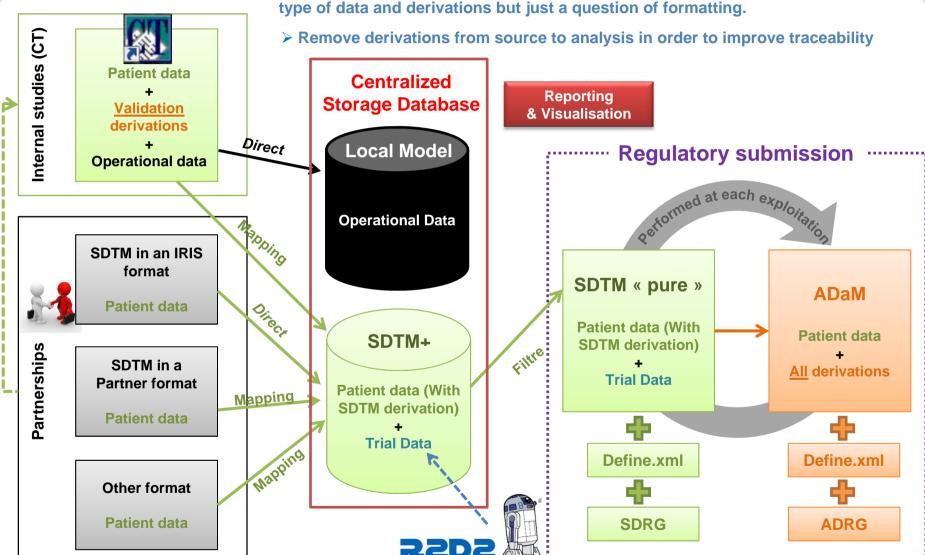
>We are still dependent on our data collection tool



#### **Tomorrow**



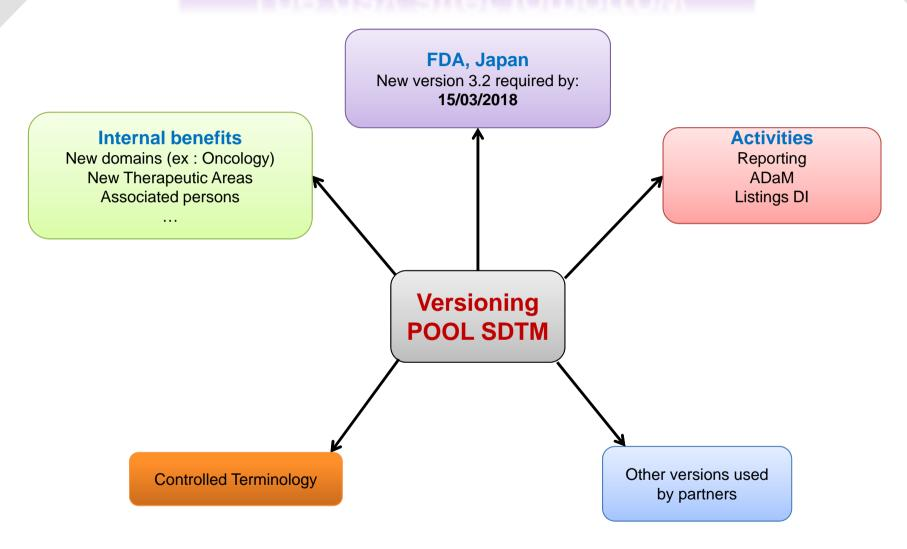
➤ Move to a new world where « + » from SDTM+ no longer means more type of data and derivations but just a question of formatting.





# The day after tomorrow







## Questions?







<u>jeremy.mambrini@servier.com</u> (01.55.72.72.28) <u>florence.wager@servier.com</u> (01.55.72.47.07)